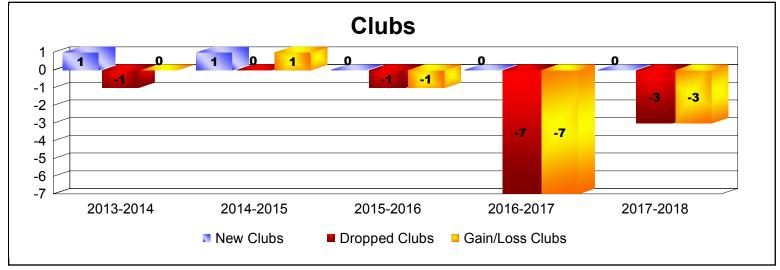
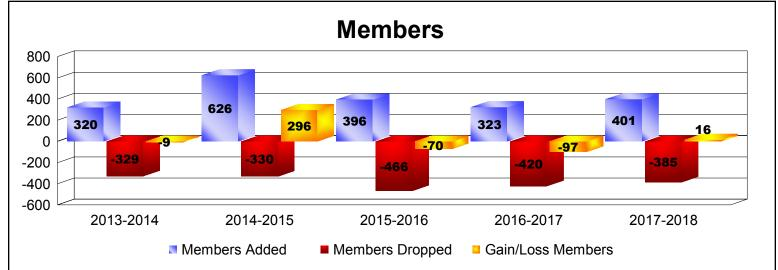
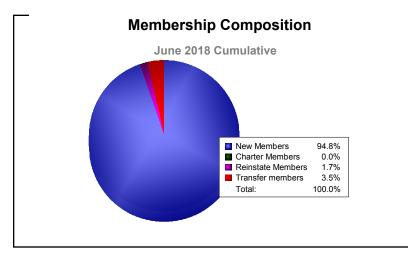
District 335 C

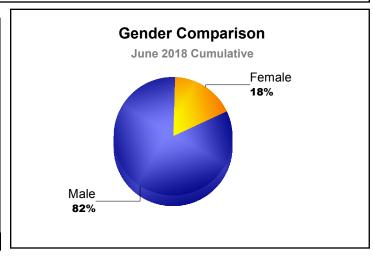
As of June 2018 Cumulative

Year	New Clubs	Dropped Clubs	Gain/ Loss Clubs	New Members	Charter Members	Reinstate Members	Transfer Members	Total Member Added	Total Members Dropped	Gain/ Loss Members
2013-2014	1	-1	0	283	32	3	2	320	-329	-9
2014-2015	1	0	1	590	28	0	8	626	-330	296
2015-2016	0	-1	-1	372	1	7	16	396	-466	-70
2016-2017	0	-7	-7	299	0	13	11	323	-420	-97
2017-2018	0	-3	-3	380	0	7	14	401	-385	16
Average	0	-2	-2	385	12	6	10	413	-386	27









MBR0065 Page 1 of 1 8/27/2018 9:23:48AM